Business Model Innovation to Support Heat Pump Retrofits in Metro Vancouver

Aaron Nelson

Sustainability Scholar, August 2019

Prepared for: Dale Littlejohn (Executive Director) &

Pat Bell (Head of Planning and Director of Education)

Community Energy Association

This report was produced as part of the UBC Sustainability Scholars Program, a partnership between the University of British Columbia and various local governments and organisations in support of providing graduate students with opportunities to do applied research on projects that advance sustainability across the region.

This project was conducted under the mentorship of Community Energy Association staff. The opinions and recommendations in this report and any errors are those of the author and do not necessarily reflect the views of Community Energy Association or the University of British Columbia.

Table of Contents

Executive Summary	4
1.0 Introduction	8
1.1 The Need for Household Decarbonization	8
1.2 Options for Household Heating and Cooling Decarbonization	9
1.3 Metro Vancouver Heat Pump Market Opportunity	10
1.4 Air Source Heat Pumps vs Natural Gas Furnaces	12
1.5 Purpose, Methodology, Outline, and Limitations	13
2.0 Business Model Innovation for Heat Pump Market Transformation	14
2.1 The Existing Metro Vancouver Business Model	16
2.2 Review of Six Heat Pump Programs	19
2.2 Program Business Models and Analysis	20
2.3 Additional Upfront and Operating Cost Strategies	26
2.4 Other Business Models	27
2.4 Program & Literature Review Findings	29
5.0 Business Model Evaluation for the Vancouver Context	32
5.1 A New Heat Pump Business Model for Metro Vancouver	34
6.0 Conclusion and Recommendations	
6.1 Areas of further Research	37
7.0 Glossary of Terms	38
8.0 Works Cited	39

Executive Summary

The province of British Columbia and Metro Vancouver have set targets to reduce greenhouse gas (GHG) emissions 80% by 2050 below 2007 levels. Within British Columbia the residential sector is responsible for 6% of emissions. At the Metro Vancouver level, residential heating released nearly two million tonnes of CO₂e in 2015, making up 13% of total emissions. The majority of these emissions come from the dominant use of inexpensive natural gas burning furnaces. Emissions from residential heating will need to drop 4.2% every year to reach the 80% reduction target.

Among several available technologies to decarbonize residential heating, electric air source heat pumps (ASHPs) are the most economic and technologically feasible. British Columbia's electricity is sourced from carbon minimal hydroelectric power generation. ASHPs use a small amount of electricity to leverage the heat that exits in outdoor air to heat indoor spaces. Additionally, ASHPs can cool indoor spaces by extracting indoor heat and expelling it outside, eliminating the need to purchase a separate air conditioner. ASHPs are currently used in just 3.0% of Metro Vancouver homes while natural gas heating dominates with usage in 72% of homes. Reaching emissions targets requires converting over 10,000 homes per year from natural gas to ASHP heating. With an energy market of nearly \$700 million, switching to ASHPs presents a significant economic opportunity for ASHP manufacturers and contractors. The Vancouver Economic Commission estimates the market for heat pumps in new construction to reach \$121 million by 2024. The up-front value of switching all-natural gas heated single family homes to ASHPs is \$4 billion in today's dollars.

The biggest challenge to the large-scale residential retrofitting to ASHP home heat is the much lower price of natural gas and natural gas furnaces relative electricity and ASHP systems. Natural gas is \$10.94/gigajoule (GJ)¹, nearly a third the price of electricity at \$31.53/equivalent GJ². The price of installing an ASHP system can range from \$5,000 to over \$15,000 while natural gas furnaces typically range between \$5,000 to \$7,000. The higher efficiency of ASHP systems can make up much of the operating cost price differential but their cost of installation can be much higher.

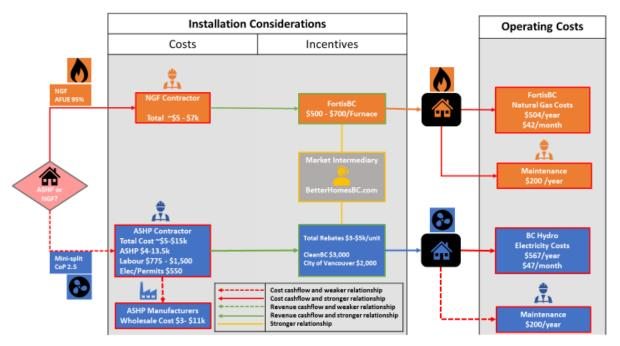
The objective of this report is to recommend fundamental elements of a new industry business model that can transform the ASHP market and deliver the number of ASHP retrofits needed for Metro Vancouver to reach its single-family home GHG reduction targets. Business model recommendations are based on a literature review of market transformation strategies and six heat pump programs, as well as dozens of interviews with government, industry, and civil society organizations. The analysis includes elements of the business model innovation process where different ideas are aggregated and evaluated to enhance the value proposition of ASHPs to subject market. Ultimately, the new business model will be refined and tested as a pilot program by the Community Energy Association.

¹ Based on monthly consumption of 8 gigajoules.

² Based on monthly consumption of 900 kWh.

Market Transformation initiatives have typically focused on individual interventions to overcome barriers to transformation rather than on business models that act as a medium for sustainable and scalable transformation. The current Metro Vancouver ASHP industry business model remains niche and underdeveloped due to several key barriers as categorized by Natural Resources Canada:

- 1. Affordability higher cost of electricity and ASHP systems relative natural gas systems.
- 2. **Availability** ASHPs and ASHP systems are not fully commercialized, meaning they do not have strong market presence.
- 3. Accessible the most efficient ASHPs are not accessible in Metro Vancouver or Canada.
- 4. Awareness there is much less awareness of ASHP systems by households and the HVAC industry.
- 5. Acceptance households and industry perceive ASHP systems as less tested and riskier in terms of quality of installation, ease of use, and achievement of stated performance. This is in response partly due to a history of mixed quality of installations and systems, and a contractor community that lacks familiarity with ASHP systems and actively dissuades its adoption.

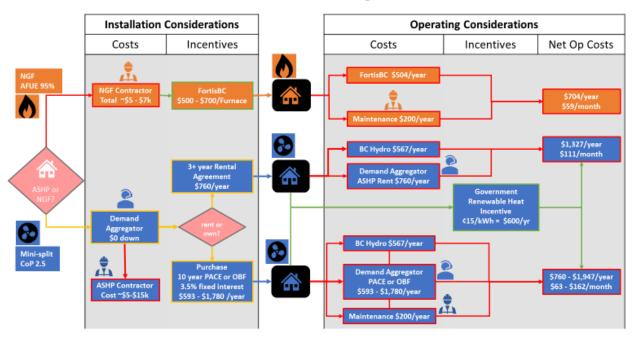


Current Metro Vancouver Home Heating Business Model and Cashflows

Households interested in installing an ASHP system are largely left on their own to identify a qualified installer, ensure a quality unit and system design, locate available incentives, and arrange financing. BetterHomesBC is the main intervention tool of the government of British Columbia which provides limited assistance focused on information residents about rebates and offering general energy advice. When faced with the choice of furnace replacement with limited time and resources households have largely selected a new furnace which is more the market norm and cost effective, and recommended by their HVAC professional.

The literature review and six heat pump programs revealed tools to overcome current barriers including:

- 1. Shifting from short-term and upfront to long-term and ongoing expenditures and incentives.
- 2. Well designed financing tools can shift the financial investment of installing a ASHP system from a large upfront cost to smaller amortized payments over several years. These tools include Local Improvement Charges (LICs) or Property Assessed Clean Energy (PACE) which link financing to a property's municipal tax account and On-Bill Financing which links financing to property's utility account.
- 3. (also known as Local Improvement Charges or LICs) and On-bill Financing (OBF) is convenient, obtained with few hurdles, and provides attractive financing that shifts the cost burden from one upfront payment to smaller amortized payments over several years.
- 4. One-Stop-Shop type models where there is a single customer interface for sourcing quality ASHPs, contractors, and financing. OSS models reduce household time and resources needed for the retrofit process. They can be realized through close business relationships such as Saint John Energy and its contractors and certain types of Demand Aggregators.
- 5. Full-Service rental agreements provide the benefits of ASHPs without the upfront cost of ownership and without having to manage installation, servicing, or replacement in the case of malfunction.
- 6. Production-based Incentives and GHG Offsets can provide long-term sustainable incentives for ASHP retrofits and continued use.
- 7. Developing closer partnerships with contractors and manufacturers through coordinated marketing, education, training, and certification can assist in creating industry buy-in and further commercialization of more ASHP systems.



Potential Metro Vancouver Home Heating Business Model & Cashflows

The elements of a new industry business model have the potential to re-align the industry to effectively and efficiently deliver the ASHP retrofits needed for Metro Vancouver to reach its GHG reduction ambitions. Further research is needed in the areas of ASHP lifecycle costing and performance, development of a new rental market, the ingredients for production-based incentives, and how demand aggregators may be realized in Metro Vancouver.

1.0 Introduction

1.1 The Need for Household Decarbonization

There is growing momentum at the federal, provincial, and municipal levels of government in Canada to substantially reduce emissions in order to avoid the worst effects of climate change. In 2015, the federal government committed to reducing carbon emissions by 30% over 2005 by 2030. Provincially, the Government of British Columbia passed the Climate Change Accountability Act which set emission reduction targets of 40% by 2030, 60% by 2040, and 80% by 2050 below 2007 levels. At the local level municipalities have set greenhouse gas emission reduction targets that meet or exceed those set by the provincial government. Metro Vancouver matched provincial carbon emitting reduction targets. The City of Vancouver recently set a minimum greenhouse gas reduction of 80% below 2007 levels by 2050.

The residential sector was responsible for 6% of provincial greenhouse gas emissions in 2014 (Ministry of Energy Mines and Petroleum Resources, 2017). Emissions from the residential sector decreased 11%, or 0.5 mega tonnes, between 2007-2016 (Government of British Columbia, 2018).

Specifically, BC households consumed energy largely for space heating (46%) and cooling (1%), and water heating (30%) in 2005 (Ministry of Energy Mines and Petroleum Resources, 2008). However, residential energy consumption does not always result in greenhouse gas emissions. The type of energy consumed determines whether carbon is released in the atmosphere.

In Metro Vancouver residential heating released 1,956,496 tonnes of CO_2e (2015) making up 13% of the region's 14,754,098 tonnes of emissions (Metro Vancouver, 2015), of which natural gas is the main source. There are 554,050 single family homes (including single-family homes, attached dwellings, and townhouses) equating to 58% of the 960,895 residential dwelling units in the region (Statistics Canada, 2016b).

In order to achieve an 80% reduction in home heating emissions by 2050 over 2007 levels Metro Vancouver would need to reduce such emissions by an average of 4.2% per year, equivalent to

eliminating 1,522,1296 tonnes between 2015 and 2050. This equates to a near decarbonization of home heating, meaning a switch to home heating that does not result in GHG emissions.

Figure 1 British Columbia greenhouse gas emissions by source (Source: Province of British Columbia)

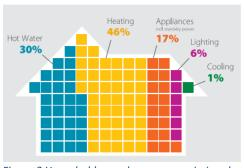
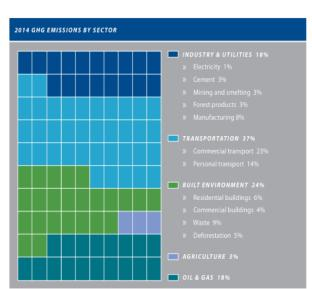
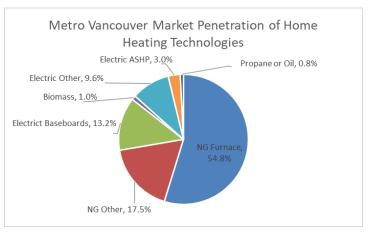


Figure 2 Household greenhouse gas emissions by energy use (Source: Province of British Columbia)



1.2 Options for Household Heating and Cooling Decarbonization

Several and energy sources technologies support can decarbonization of Metro Vancouver residential household heating and cooling - including biomass, renewable natural gas, and electric air source heat pumps. Currently electric ASHPs have a market penetration of 3% of all single attached and detached household heating in Metro Vancouver while biomass has 1.0% of the market. Figures of this report.



for RNG were not available at the time Figure 3 Metro Vancouver Market Penetration of Home Heating Technologies (Source: BC Hydro Residential End Use Survey (2017))

Biomass consists of "organic material that is plant or animal based" (Community Energy Association, 2017) and, in the Canadian context, predominantly refers to both processed and unprocessed wood and waste wood materials. Biomass can be burned through a traditional stove to create heat or through modern efficient biomass boilers. Biomass is a sustainable resource for home heating decarbonization because the CO₂ released during decomposition or burning is roughly equal to the CO₂ absorbed by trees during their lifespan. The major challenges for scaling biomass energy include:

- the high capital cost of biomass boilers relative to natural gas boilers;
- handling of biomass materials, which can vary in size, moisture, density, and particle size, can pose a challenge during collection and processing;
- adhoc and variable nature of supply chains;
- adverse air quality effects; and
- the need to dispose of biomass ash waste. (Community Energy Association, 2017)

Renewable natural gas (NRG) is methane produced from organic waste and is considered carbon neutral because it captures GHG that would have otherwise been released into the atmosphere. It is mainly produced from agricultural and agri-food sources, forestry bi-products, and municipal solid waste and wastewater. RNG is more expensive to produce than traditional natural gas (Hallbar Consulting & Research Institute of Sweden, 2017). Additional challenges include the technology needed to remove chemical and solid impurities to produce RNG and the amount of RNG that can be mixed with traditional natural gas before pipe corrosion or end-use issues become a challenge (Canadian Gas Association, 2014; Gas Technology Institute, 2009)(Canadian Gas Association, 2014).

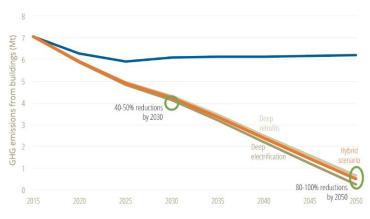
Electric ASHPs have been in use for decades in many parts of the world because of their efficiency in providing both home heating and cooling, ensuring year-round living comfort. The technology, however, faces challenges to widespread adoption in Canada, including higher equipment costs, lack of familiarity

among consumers and installers, lack of full commercialization (particularly for system design and system conversion), and perception barriers associated with older heat pump technologies such as heightened noise levels. The majority of these barriers relate to the economic competitiveness of ASHPs relative to alternative heating methods such as natural gas and electric baseboards, which have lower capital expenditures, lower operating expenses, or in cases such as BC, both (The Government of Canada, 2018).

Overall ASHPs will play a crucial role in decarbonizing single family heating while biomass and RNG are likely to be applied in other building contexts (Frappé-Sénéclauze, Heerema, Tam Wu, & Wu, 2017).

Retrofit Pathways

Encouraging retrofit of the existing stock of single-family homes with electric ASHPs alone can help Metro Vancouver reach its GHG reduction goals with less project process complexity and cost than encouraging a whole home deep energy efficiency retrofit (Frappé-Sénéclauze et al., 2017). The provincial electricity grid is highly carbon neutral, the vast majority of homeowners have few outside resources to help them decide which types of EE Figure 4 Deep Decarbonization Scenarios (Source: Pembina Institute) retrofit measures they will pursue, whole



home retrofits can be more disruptive due to the longer time requirements to complete them, and they are more expensive than solely retrofitting home heating to an ASHP. (Amy, 2017; Frappé-Sénéclauze et al., 2017; Integral Group, 2019a).

1.3 Metro Vancouver Heat Pump Market Opportunity

While the environmental benefits of ASHP heating are well established, their use in Metro Vancouver and British Columbia is still marginal. The Pembina Institute estimated the typical household could reduce their emissions by 97.5% or from 1 to 0.025 tonnes of CO_{2e} annually by switching to electric ASHP home heating because of British Columbia's low carbon hydroelectric generation power (Heerema, 2018). Yet only an estimated 3% of homes across the province and

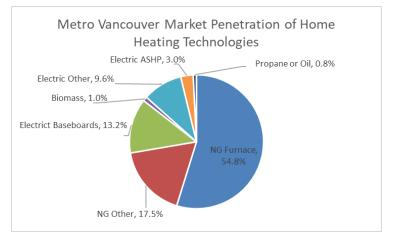


Figure 3 (Source: BC Hydro Residential End Use Survey (2017))

Metro Vancouver use ASHP for home heating.

An estimated 72.3% of single family attached and detached homes use natural gas for home heating with 54.8% being heated by forced air furnaces and 17.5% by other forms of heating such as hot water radiant or baseboard heating. This translates to 400,578 single family homes with natural gas based home heating in Metro Vancouver (BC Hydro, 2017). Assuming the typical NGF features a lifespan of 15 years before needing replacement, 26,705 homes per year will need to have their furnace replaced. This equates to a potential annual replacement rate of 6.7% of natural gas heated homes. In contrast, reaching Metro Vancouver's goal of an 80% reduction in residential energy consumption by 2050 requires approximately 10,338 homes per year, or an annual switch of 2.6% of homes to ASHP home heating. There is a significant opportunity to encourage households to switch to ASHP home heating when their current NGF system needs replacement.

Between 2010 and 2017, the estimated percentage of homes using ASHP for heating only increased from 1.7% to 3.0%, or just 0.19% per year (BC Hydro, 2017). At a minimum Metro Vancouver needs to convert 10,338 homes per year, or the same number of homes that currently use ASHPs every year and a half.

Metro Vancouver Heat Pump Market Potential

While Vancouver's current heat pump market is currently small, the market is expected to expand significantly going forward. British Columbian households spent an average of \$1,746 per annum on household energy in 2017 (Statistics Canada, 2018). This equates to an energy market of nearly \$700 million among single family attached and detached households.³

The Vancouver Economic Commission forecasts that the demand for heat pumps (including air-to-air, air-to-water, and ductless mini-splits) in new residential construction will increase three-fold after 2024, equating to 15,510 units and a total market value of \$121 million (Veltkamp, 2019). In comparison, using a HP installation cost of \$10,000/retrofit results in a

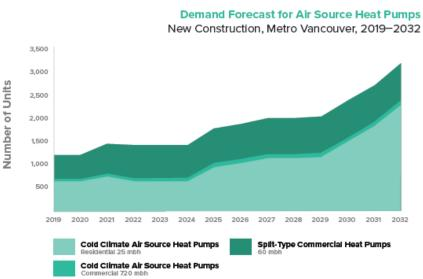


Figure 5 Demand Forecast for Air Source Heat Pumps (Source: Vancouver Economic Commission)

³ \$1,746/year household energy spending x 400,578 single family attached and detached households using natural gas furnace heat

potential single family retrofit market size of \$4 billion.⁴

Climate change is likely to lead to more opportunity for the market pump market to expand as there is greater demand for home cooling. There are 21 more cooling degree days in 2013 than 1900 in the Lower Mainland (British Columbia Ministry of Environment, 2016). The use of portable A/C units increased 23% since 2001 in the Lower Mainland as a result of more cooling degree days. During the summer a window A/C unit can cost nearly \$30 per day, or over \$900 per month (BC Hydro, 2018). These trends and costs add economic weight to retrofitting a home with a mini-split ASHP since they can seamlessly provide both heating and cooling throughout the year within a single system.



Window A/C

for 6 hours costs

\$29.46

1.4 Air Source Heat Pumps vs Natural Gas Furnaces

The most significant challenge to substantial fuel switching is the price competitiveness of natural gas furnaces. This is due to the large price differential between natural gas and electricity and NGFs and ASHPs.

Fuel Type	2011	2012	2013	2014	2015	2016	2017	2018	2019
Electricity (\$/GJ)*	\$21.96	\$22.68	\$23.02	\$25.09	\$26.59	\$27.66	\$28.63	\$29.50	\$31.53
Natural Gas (\$/GJ)**	\$11.86	\$10.84	\$10.66	\$12.58	\$10.37	\$9.08	\$10.17	\$9.91	\$10.94
Ratio Electricity to NG	1.85	2.09	2.16	1.99	2.56	3.05	2.82	2.98	2.88

Table 1 Historical Electricity and Natural Gas Prices

Rates are based on submissions to the British Columbia Securities Commission

*Electricity rates are based on monthly consumption of 900 kWh (BC Hydro average monthly consumption rate)

**Natural Gas rates are based on monthly consumption of 8 gigajoules (FortisBC average consumption rate) and includes carbon taxes and the Innovation Clean Energy Fund levy.

Table 1 displays historical energy pricing in common gigajoule terms and the indicated electricity to natural gas price ratio. Heat pumps would need to be roughly three times more efficient than natural gas furnaces in order to be economically competitive on an operating basis. ASHPs have previously shown to be competitive with NGFs as an analysis of a sample of 900 participants in the LiveSmart program, where the only change was the retrofit of their NGF to a ASHP system resulted in an average annual energy bill reduction of \$16/year (BC Hydro, 2012). NGFs are required to obtain a minimum AFUE of 90% and 95% to be considered high efficiency meaning that there is still some heat loss during the furnace gas combustion to heat distribution process (Natural Resources Canada, 2012). This is due to the venting required to expel carbon monoxide and dioxide produced from burning natural gas. In contrast, ASHPs in Canada typically achieve a COP of 2.0-3.5 depending on the quality of the heat pump and which region it is operated. While

12

⁴ 400,578 homes * \$10,000/retrofit

most of Canada requires more expensive cold climate ASHPs which have more variable performance, Metro Vancouver's relatively more temperate climate results in field tests which suggest that a COP of 2.5 is achievable (Integral Group, 2019b).

Energy price divergence between natural gas and electricity has made this more challenging since the LiveSmart program. Going forward, however, base natural gas prices are forecast to increase from \$1.38 (current) to nearly \$5.75/GJ in 2028, equating to an annual increase of 7.56% (FortisBC, 2017). The British Columbia Utilities Commission recently approved a price increase of 8.1% over the next 5 years (The Canadian Press, 2019). In addition, the provincial carbon tax, which is currently \$1.99/GJ, is scheduled to increase to \$2.23/GJ in 2020, and to \$2.48/GJ in 2021. This equates to a 4.6% increase to the price of natural gas on its own. Consequently, ASHP are anticipated to become more competitive with NGFs as natural gas prices increase more quickly than electricity prices.

The other major challenge is the cost differential between these two heating systems. Cost estimates for a ductless mini-split system range from \$5,000 to \$12,000 and average \$10,000 depending on a home's size and layout complexity. Installations over \$15,000 while the minority, are not uncommon. (Frappé-Sénéclauze et al., 2017; Milani Plumbing Heating and Air Conditioning, 2019; Sundberg, 2019)Rebates of up to \$6,000 are available in the City of Vancouver for HP retrofit thus bringing the net cost to approximately \$4,000. In contrast, replacement of a NGF ranges between \$5,000 - \$7,000 with significantly less cost variance and rebates of \$700 available for older inefficient furnaces bring the cost to \$4,300 - \$6,300 (Milani Plumbing Heating and Air Conditioning, 2019).

1.5 Purpose, Methodology, Outline, and Limitations

The Community Energy Association received grant funding from the Federation of Canadian Municipalities to pilot a new renewable energy retrofit business model that will substantially increase uptake of air source heat pumps uptake in single family homes that is scalable, does not require new municipal powers to be created at the provincial level, is not heavily reliant on upfront government funding, and is isolated to home heating fuel switching. CEA has partnered with five municipalities: The Cities of New Westminster, Richmond, Surrey, Vancouver, the District of West Vancouver, and Metro Vancouver to develop and implement a pilot of the new business model. This report aims to recommend fundamental elements of a new business model that the Community Energy Association can use to develop a pilot project that can deliver the number of single-family residential air source heat pump retrofits required to meet Metro Vancouver's GHG reduction targets in the residential sector.

A three-step methodology was applied to achieve this purpose:

- 1. Completion of a literature review of North American academic, government, and professional sources.
- 2. Interviews with government, industry, and civil society organizations during the spring and summer of 2019. The interviews were held to understand recent and current research initiatives, existing successful and innovative heat pump initiatives, and developments on the issue.
- 3. An analysis of six heat pump programs in North America, as identified during the literature review and interviews.

Outline

- 1. The first section of the report introduces the need for decarbonization of the household heating to meet Metro Vancouver climate change targets, how ASHP retrofits are best suited to meet these targets, and the challenge current energy prices pose to mass retrofits.
- 2. The economic opportunity for dramatically increasing their use among existing single-family homes.
- 3. The concept of market transformation business models is introduced and used to describe the current Metro Vancouver heat pump model, and analyzed on six heat pump market transformation programs.
- 4. Review of other emerging market transformation tools and whole home business models are briefly reviewed and considered for application to Metro Vancouver.
- 5. Recommendations are given on a new business model to be applied in an upcoming pilot project.

Limiting Conditions

Due to limited time and resources, the majority of the information used in this analysis comes from publicly available online sources or through contacts made during the course of research. Limited primary data was collected through interviews with contractors, manufacturers, utilities, and program administrators.

2.0 Business Model Innovation for Heat Pump Market Transformation

Dramatically increasing heat pump retrofits in Metro Vancouver requires a market transformation, which is the strategic process of intervening to overcome identified barriers to heat pump mainstreaming so that their use becomes standard practice rather than the current business as usual which supports NGF heating (American Council for an Energy-Efficient Economy, 2019). Market transformation initiatives have typically focused on individual intervention tools to overcome barriers to transformation. For example, heat pump rebates and regulation are often used to overcome barriers of affordability and awareness without consideration to the current or potential types of business models that these initiatives would operate within. Viewing market transformation through a business model innovation lens deliberately considers what type of industry or business structure could best deliver public policy goals within which individual tools, such as rebates or regulation, are part of a holistic business model strategic approach.

A *business model is* "the value proposition, organization of supply chain and customer interface, and financial model" of a business or industry from Boons and Lüdeke-Freund (2013). The following table adds context:

Table 2 Business Model Components

Business Model Elements	Heat Pump Context
Value proposition what value is embedded	What value is communicated to individual households
in the product/service offered by the firm;	on the utilization of an air source heat pump?
Supply chain how are upstream	What are the linkages between installers,
relationships with suppliers structured and	manufactures, and utilities?
managed;	
Customer interface how are downstream	What are the customer's interactions with other
relationships with customers structured and	business model stakeholders throughout the heat
managed;	pump's use?
Financial costs and benefits from 1), 2) and	What are the net financial flows between the model
and their distribution across business	stakeholders at the time of installation and
model stakeholders	throughout the heat pump's lifecyle.

Business Model Innovation consists of three phases including: Concept Design; Detail Design; and Implementation (Geissdoerfer, Savaget, & Evans, 2017)

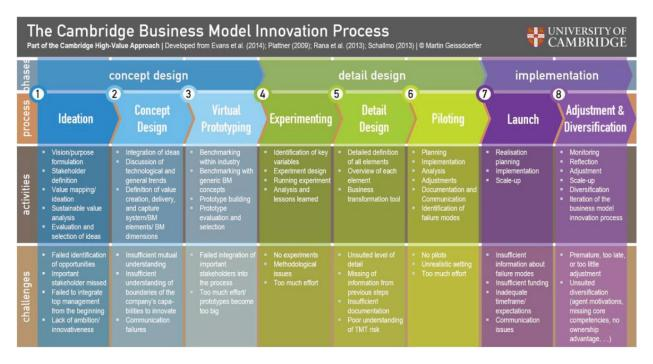
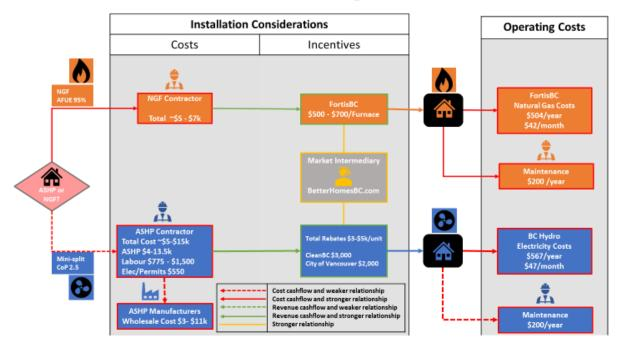


Figure 7 The Cambridge Business Model Innovation Process (Source Geissdoerfer, Savaget, & Evans, 2017)

This report focuses on the first two steps of the Concept Design phase, Ideation and Concept Design, wherein different ideas and concepts are agglomerated through a literature review, analyzed, and applied to create a new theoretical business model. This analysis can then lead to prototyping and experimenting, detailed design, and piloting of a new business model for heat pump delivery. The first step in our analysis is to describe and contextualize the existing Metro Vancouver Business Model.

2.1 The Existing Metro Vancouver Business Model

Figure 9 illustrates the current business model and estimated cashflows that households are likely to experience when deciding between a NGF and electric ASHP to replace a current natural gas home heating system. It contextualizes some of the key stakeholders involved in the decision-making process, single family residents and industry contractors, the capital and operating costs of each system, and the sources and amounts of financial incentives.



Current Metro Vancouver Home Heating Business Model and Cashflows

Figure 8 Current Metro Vancouver Home Heating Business Model and Cashflows 567

⁵ System replacement costs are based on information provided by City Green, Integral Group, The Pembina Institute, Coastal Heat Pumps, Milani Plumbing, and Heating & Air Conditioner.

⁶ Rebates are based on information from BetterHomesBC.com

⁷ Operating costs are based on an annual heating energy consumption baseline of 10,000 kWh, current FortisBC natural gas prices, and tier 2 BC Hydro electricity prices.

Element	Description
Model	 Market Intermediation
Value Proposition	 There is a lack of clear financial value proposition due to higher net installation costs of ASHPs compared to NGFs after available rebates. Secondary value propositions include year-round comfort through heating and cooling (rather than separate AC unit) and positive benefits to the environment
Customer Interface	 BetterHomesBC.com website provides streamlined information on available rebates, access to basic information HPs, and an energy advisor available by phone and email for basic questions. The customer must determine if they require a specialized system designer and/or installer, and if potential equipment is appropriate for their home on their own.
Supply Chain	 There is little coordination between BetterHomesBC, installers, and manufacturers. Minimum HP performance standards. There are no relationships with contractors, little marketing, and active HP discouragement by some contractors (Milani Plumbing Heating and Air Conditioning, 2019).
Financial	 No financing tools are offered. Financing is left to the customer to manage.

Table 3 Metro Vancouver Heat Pump Business Model

The current Vancouver model most closely resembles what Donal Brown describes as 'market intermediation' (Brown, 2018) where the Province of British Columbia and some municipal governments attempt to act as an intermediary between potential HP customers, installers, manufacturers, and government incentives to promote the value of retrofits, simplify transaction costs, and ease some elements of the customer journey. The current HP program is operated as BetterHomesBC.ca, a website connecting households to rebates and providing limited home energy efficiency information.

Table 4 Current Business Model Barriers and State

TAKEHOLDER	BARRIER	CURRENT STATE
	Higher ASHP Installation	 With current government rebates of \$3,000 - \$5,000 per unit, ASHP systems are still
	Costs (affordability)	significantly more expensive than NGFs which also receive rebates from FortisBC.
		 Historically, inconsistent rebates led to swings in demand.
	Ongoing Costs	 The price gap between natural gas and electricity has widened in recent years and is
	(affordability)	susceptible to future price volatility.
		 There are no incentives to induce long-term ASHP use.
	Acceptance	 There is a lack of consumer confidence in ASHP due to historical performance, active
		discouragement from contractors, low awareness of its capabilities (year-round comfort,
Homeowner		environmental benefits, efficiency), low visibility, and perception of technological risk.
	Project Management	 BetterHomesBC.com, as a Market Intermediary, provides limited information to assist in
	(awareness)	the customer journey of heat pump retrofit, mainly rebate information and some retrofit
		guidance. Potential customers are largely left on their own to navigate an unfamiliar
		process with a greater level of perceived risk of improper system retrofit selection,
		installation, and performance, resulting in high transaction costs.
	Principal-Agent Problem	 Landlords are less motivated to invest in energy efficient ASHPs when their tenants beneficient
	(affordability, acceptance)	from lower utility costs rather than themselves
	Acceptance	 Mixed performance from earlier ASHP models has created a degree of skepticism in the
		building industry.
	Awareness	 Variance in the degree to which contractors are familiar and comfortable with the
		technology.
	Value Proposition	• ASHP systems have higher upfront costs after rebates than NGFs. Operating costs can be
	(availability, accessibility,	similar if system is correctly designed and installed but there is greater uncertainty relative
Industry	affordability, acceptance,	traditional NGFs which have more market history and acceptance.
	awareness)	
	Administrative Overhead	 Higher overhead associated with innovative financial incentive programs
	(affordability, acceptance)	
	Long-term Market	 History of inconsistent government market transformation programs and incentives have
	Potential	left uncertainty about the long-term prospects of the ASHP market.
	(all 5 As)	

Table 4 summarizes specific barriers to market transformation found throughout the Metro Vancouver business model and cashflow chart. These barriers group around the five common types of market transformation barriers as described by Natural Resources Canada: affordability, accessibility, availability, awareness, and acceptance (The Government of Canada, 2018). An especially acute barrier of the Metro Vancouver market is the relatively low price of natural gas compared to electricity. Thus, a new business model will require a specific strategy to overcome this barrier.

2.2 Review of Six Heat Pump Programs

There are numerous market transformation programs operating across North America with the objective of encouraging air source heat pump retrofits in existing residential homes. Six programs are summarized below. In the subsequent section the business models and tools used to transform respective markets are summarized. The review focused on heat pump specific initiatives rather than comprehensive home energy efficiency retrofits.

Program Summaries

Saint John Energy

Saint John Energy (SJE) is a public utility owned and operated by the City of Saint John. SJE introduced an air source heat pump rental program in 2016 and has acquired 4,639 new customers in three and a half years (Coughlan, 2019). Customers can rent a heat pump for \$48.99 to \$62.87/month on a minimum three-year term which includes a home assessment, installation, maintenance, and if needed, replacement. There is a declining termination and removal fee depending on the length of rental beyond the initial three-year term (Energy, 2019).

Efficiency Nova Scotia

Efficiency Nova Scotia is the first energy efficiency utility in Canada, being established through provincial legislation. The utility operates two main programs which promote heat pump adoption: 1) The Green Heat provides rebates on cold climate mini split ASHPs as well as biomass and solar heating and heat pump water heaters; and 2) The Home Energy Assessment provides rebates for whole home energy efficiency initiatives such as insulation, heating, water heating, and improved building envelope based on a subsidized home energy assessment. Efficiency NS estimated that 7,277 mini-split heat pumps have been installed as a result of these two programs between October 2015 and December 2018, or 39 months. Overall the market share of households with heat pumps has grown from 11% in 2011 to 27% in 2017 (Econoler, 2019).

Northwest Energy Efficiency Alliance

The Northwest Energy Efficiency Alliance is a not-for-profit agency funded by government, utilities, and other stakeholders with a mandate of promoting energy efficiency in the Pacific Northwest. 83,700 ductless heat pumps have been installed since the launch of the NEEA's ductless heat pump initiative in 2008 to 2017, resulting in a target market penetration of 8.3%. The initiative offers rebates on ductless

heat pumps in partnership with utilities, education programs for installers, market development with manufacturers and retailers, and information for consumers (Northwest Energy Efficiency Alliance, 2018).

Efficiency Maine

Efficiency Maine is a quasi-governmental agency that implements state energy efficiency programs. The agency offers rebates on heat pumps, providing information about products and contractors, setting standards for ASHP units, and connecting customers with contractors who have undergone some degree of certification. 42,458 heat pumps have been incentivized by Efficiency Maine since 2011, or 7.7% of the state's 550,000 single family homes. (Efficiency Maine Trust, 2017; Lis, 2019)

Tennessee Valley Authority

The TVA is a federal agency that produces electricity for 154 local utilities. The TVA promotes ASHP retrofits through its Escore program, which connects customers to a free home energy assessment, energy efficiency incentives, and pre-approved contactors. The program has resulted in the installation of 35,900 heat pumps since its introduction in 2015 (Wagner, 2019).

Sacramento Municipal Utility District (SMUD)

SMUD is a utility owned by the City of Sacramento, California that generates electric primarily through a mix of energy sources including natural gas (44%), hydroelectric (35%), other renewable (19%). SMUD's heat pump adoption program is unique in that it is designed to actively promote fuel switching from NGFs to electric ASHPs. SMUD anticipates a total of 634 installations since the program started in May 2018 through to the end of 2019⁸ (Blunk, 2019).

2.2 Program Business Models and Analysis

Table 5 summarizes the types of business models elicited by each of the programs

⁸ Includes anticipated installations through to end of 2019.

Market	Model	Value Proposition	Customer Interface	Supply Chain	Financial	Results
Metro	MI	rebates	Betterhomesbc.ca	No coordination	None.	7,637 installations
/ancouver		comfort	info and advisor			1,273 per year
		environment	Customer self manages			3.0% Accumulated MF
Saint John	OSS	\$0 down	One-stop-shop	High coordination	Monthly fee	4,639 installations
inergy		low monthly fee			\$48.99 +	1,325 per year
		utility bill savings				11.8% MP
		all included				
Efficiency	MI	Rebates	Efficiencyns.ca	Some coordination	On-bill	7,277 installations
Nova		utility bill savings	info and advisor	Min HP standards	PACE	2,239 per year
Scotia			Customer self manages			2.4% MP
Efficiency	MI	Rebates	Efficiencymaine.com	Min HP & contractor	On-bill	42,458 installations
Maine		utility bill savings	basic Info	performance standards	PACE	5,661 per year
		comfort	Customer self manages			7.9% MP
TVA	MI	Rebates	2eScore.com	Greater coordination	On-bill	35,900 installations
		utility bill savings	Extensive info & support	Online reviews	Bank partner	10,257 per year
		Energy advisor	Dedicated energy advisor	Performance guarantee		1.1% MP
SMUD	MI	Rebates	Basic website, email, and	Low coordination	on-bill	634 installations
		utility bill savings	phone			396 per year
						0.2% MP
NEEA	MI	Rebates	Goingductlenss.com	Greater coordination	Utility	83,700 installations
		utility bill savings	website with info for	Installer development	dependent	8,370 per year
		comfort	customers and contractors	Manuf. development		8.3% MP
		education/tools				
loto		•				

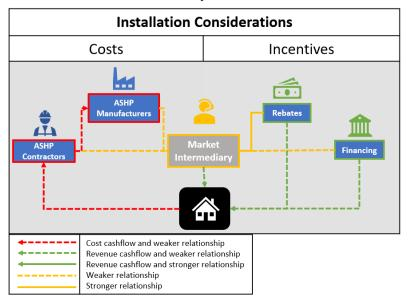
Table 5 Heat Pump Programs

Note

MI = Market Intermediary

OSS = One-Stop-Shop

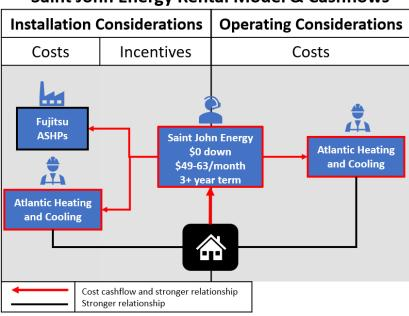
MP = Market Penetration



Market Intermediary Model & Cashflows

Figure 9 Typical Market Intermediary Business Model and Cashflows

Nearly all of the programs and Metro Vancouver follow some form of "market intermediation" (MI) model where an intermediary organization, typically led by a government agency or utility, provides information about heat pumps, rebates, energy advisors and assessors, and potential contractors (Brown, 2018). Saint John Energy follows a One-Stop-Shop Rental model with "an integrated customer interface and supply chain" (Brown, 2018) based on a competitive monthly fee heat pump rental arrangement.



Saint John Energy Rental Model & Cashflows

Figure 10 Saint John Energy Rental Business Model and Cashflows

For most programs, the value proposition is access to rebates and reduced utility costs. Some also market increased comfort of year-round heating and cooling. The TVA highlights the eScore program and access to a free energy advisor.

TARGET	ТҮРЕ	CASE STUDY EXAMPLE
	Fixed Amount Rebate	BetterHomesBC \$3,000 - \$5,000 SMUD US \$1,500 – US \$4,500
		NEEA Up to US \$1,500 (provided by partner utilities) Efficiency Maine US \$500 (1 st unit) and US \$250 (2 nd)
Household	Rebate per Ton	Efficiency Nova Scotia \$300/ton TVA US \$200/ton
	Energy Assessment	Efficiency Nova Scotia \$99 per assessment TVA Free assessment Saint John Energy Free assessment
Contractor	Bonuses	SMUD US \$25 - \$100 PER QUALIFYING REFERRAL AND EE UPGRADE

Table 6	6 Financial	Incentives
---------	--------------------	------------

All programs provide financial incentives to customers to induce heat pump adoption, primarily through rebates. Rebates range from \$216 (ENS) to US \$4,500 (SMUD). The TVA offers contractors US \$25-100 per qualifying referral and completed energy efficiency upgrades.

Many programs offer free or low-cost home energy assessments to inform consumers of which retrofits could be completed and would be most effective. Efficiency Nova Scotia provides an assessment at a reduced cost of \$99 while Saint John Energy and the TVA provide assessments at no cost.

All programs feature a website of varying quality which connects customers with information on rebates, HPs, and potential customers. In all market intermediation models presented above, with the exception of the TVA, customers must independently contact and contract with installers. The TVA provides a dedicated energy advisor who can assist a customer along the retrofit process and suggest contractors to work with. Additionally, customers can track the progress of the heat pump installation and rebate processing through their online account. Many websites have a FAQ section and a contact number and email to have questions answered.

NEEA is distinctive in that it actively works with HP manufacturers and distributors to bring lower cost products to market, produce targeted marketing material, and provide specific training to installers. The NEEA developed a certification program, Master Installer, which has worked to increase the quality of installations and the marketing of HPs. The NEEA also works with utilities to develop their heat pump marketing and incentive programs based on best practices (Northwest Energy Efficiency Alliance, 2018; York, Bastian, Relf, & Amann, 2017).

The TVA has three unique features to its contractor relationships. First, the TVA has a complaint resolution mechanism wherein the TVA guarantees the work of its contractors at no cost to customers. This has been

effective in ensuring the program only partners with high quality contractors. Secondly, its website, 2eScore.com, allows registered program participants to post reviews of contractors. This provides customers with confidence in any potential work a contractor might perform. Third, it offers installers incentives of \$25 – 100 per qualifying referral or improvement to encourage more energy efficient upgrades including ASHPs.

Table 7 Fi	inancing Incentives
TYPE	CASE STUDY EXAMPLE
PACE	Efficiency Nova Scotia up to \$10,000, interest rate of prime + 1% (currently 3.95%), term of up to 10 years, and an admin fee of \$199
	Efficiency Maine up to \$15,000, interest rate of 4.99%, and a term up to 10 years
On-Bill	Efficiency Nova Scotia up to \$10,000, interest rate of 4.49% - 9.99%, and a term up to 12 years
	Efficiency Maine up to \$15,000, interest rate of 4.99%, and a term up to 10 years
	TVA up to \$15,000, interest rate of 6-8%, and a term up to 10 years
	SMUD up to \$30,000, interest rate of 6.99%, and a term up to 15 years
Off-Bill	TVA up to \$2,500 - \$20,000, interest rate of 10.99-19.99%, and a term of 3-10 years

Efficiency Maine and Efficiency Nova Scotia offer on-bill financing (OBF) and Property Assessed Clean Energy (PACE), also known as Local Improvement Charge (LIC) financing while the TVA and SMUD offer on-bill financing. The TVA also offers off-bill financing through partner financial institution.

PACE is energy efficient financing that is typically attached to the property and repaid through annual property tax levies (Khanal, 2019) PACE financing is limited to municipalities who have PACE programs in jurisdictions. In Nova Scotia, customers can borrow up to \$10,000 for a term length of up to ten years with an administration fee of \$199 and an interest rate of prime + 1% (currently 3.95%). Heat pump and energy efficiency retrofit financing of up to US\$15,000 is available through Efficiency Maine at an annual percentage rate of 4.99% on a term of up to 10 years.

OBF is a tool that wherein a loan for a heat pump retrofit is provided by the utility and paid back as an additional line item on their monthly utility bill. This type of financing can be attractive as the loan qualification process is typically less onerous than traditional bank financing and the loan amount can be transferred to a new customer in the event that the property is sold because the loan is tied to the utility connection rather than as a lien on the property (Seref Efe, Inam ur Raheem, 2015).

The TVA offers OBF of up to \$15,000 at a fixed rate 6-8% on a maximum 10 year term, subject to a credit check. (Rapley, Authority, Moore, Authority, & Ewing, 2016) Pre-approval can happen in approximately 30 minutes over the phone. Users of OBF tended to be customers with less access to traditional bank financing or were attracted to the convenience of the approval and repayment process (Wagner, 2019).

SMUD is provided as an example of a recently started program which offers large rebate incentives for fuel switching from natural gas to electricity ASHPs in a market with little contractor or distributor buy-in. Several other program administrators recommended contacting SMUD as a program more aggressively promoting HPs. The administrator admitted that there was a lack of interest and support from contractors

and distributors with the former often actively convincing customers to instead install traditional NGFs (Blunk, 2019). Regardless of this lack of support the program has still seen some retrofit uptake.

Saint John Energy has a distinctive one-stop-shop business model which promotes a value proposition of no up-front capital expenditures, a low monthly all included fee, and utility bill savings. SJE has not had to actively market the program because of fast word of mouth among customers who proactively asked when they could participate in the program (Coughlan, 2019). The customer interface is nearly seamless as the main point of contact is Saint John Energy who then communicates with its sole contractor, Atlantic Plumbing and Heating and its network of subcontractors. There is high coordination between SJE, its service contractor, and its distributor because it works solely with one each as part of a RFP selection process. SJE has more control over the quality of the HPs used and the quality of installations and ongoing servicing needs. The rental rate follows a schedule depending on the size of the HP needed. It should be noted that Saint John Energy requires that a backup source of heating is maintained along with the heat pump.

	3,
Heat Pump Size	Rental Rate
9,000 BTU	\$49.48
12,000 BTU	\$49.98
15,000 BTU	\$50.49
24,000 BTU	\$62.87

Table 8 Saint John Energy Rental Schedule

Table 9 Energy Prices per Unit by Location

ТҮРЕ	BC	NB	NS	Maine	TVA	SMUD	NEEA
Natural Gas (GJ)	\$10.94	\$20.97	\$21.88	\$15.41	\$11.51	\$18.14	\$10.85
Electricity (GJ)	\$31.53	\$41.44	\$47.89	\$50.39	\$30.56	\$42.22	\$27.25
Heating Oil (GJ)	N/A	\$3.16	\$2.86	\$2.70	N/A	N/A	N/A
Ratio of							
Electricity to NG	2.88	1.98	2.19	3.27	2.65	2.33	2.51
Incentives		N/A	\$200/ton	\$500	\$200/ton	max \$4,500	max \$1,500

\$ in domestic currencies

Sources: (BC Hydro, 2019; Enbridge Gas New Brunswick, 2019; Energie NB Power, 2019; FortisBC, 2019; Governor of Maine's Energy Office, 2019; Natural Resources Canada, 2019; Sacramento Municipal Utility District, 2019; US Energy Information Administration, 2019a, 2019b)

Table 9 shows the price differential between the three main heating fuels in each market. Whereas the low price of natural gas acts as a barrier to heat pump uptake in Metro Vancouver, its relatively high price in other markets acts as an incentive to fuel switching. In Saint John, Nova Scotia and Maine, the majority of households use expensive heating oil or less efficient electric baseboard heating. The NEEA's programs are focused on increasing customer's energy efficiency by retrofitting electric baseboard heating with ductless mini-split heat pumps rather than fuel switching.

The table would suggest an inimical economic environment for fuel switching in Maine due to relatively low natural gas prices. Maine fuel switching to electric ASHPs has not, however, been hampered by lower natural gas prices because there is a lack of access to natural gas pipelines in many of its markets. The state is actively promoting pipeline construction to improve access, but this will take time. Consequently, the program, along with other government policies, has been successful in promoting fuel switching from the heating oil which is the largest share of home heating fuel at 65% (Vermont Energy Investment Corporation & Natural Resources Defence Council, 2018).

ТҮРЕ	Installations	Years	Market Size	Market Penetration	MP / Year
SJE	4,639	3.5	39,375	11.8%	3.4%
Efficiency NS	7,277	3.25	307,365	2.4%	0.7%
Maine	42,458	7.5	534,398	7.9%	1.1%
TVA	35,900	3.5	3,202,413*	1.1%	0.0%
SMUD	634	1.6	411,564	0.2%	0.1%
NEEA	83,700	10	1,008,632	8.3%	0.8%

Table 10 Program Results

*Estimated based on the TVA's population of ~10 million and Tennessee's ratio of single family attached and detached housing

Sources: (Statistics Canada, 2016d, 2016c; United States Census Bureau, 2017a, 2017c, 2017b)

Half of the programs experienced yearly market penetration of nearly 1.0% per annum while SJE has enjoyed the highest penetration at over three times the annual installation rate of the next highest program. The TVA figure suggests low market penetration, however, accurate figures in regard to specific market size were not available. It should also be noted that the NEEA stratifies its target markets into three categories, single-family zonal (14%), single-family electric forced air furnace (4%), and manufactured homes electric forced air furnace (1%) and their indicated penetration rates. This suggests more success with certain markets than others.

2.3 Additional Upfront and Operating Cost Strategies

The literature review revealed additional strategies to reduce higher upfront installation costs and ongoing ASHP operating costs because of low natural gas prices relative electricity. Three additional strategies are discussed below, tax incentives, production-based incentives and greenhouse gas offsets.

Tax Incentives

In the United States federal, state, and local levels of government provide various forms of tax incentives to induce heat pump installations such sales tax exemptions and credits. For example, the federal government provides a 30% tax credit for geothermal heat pump systems operational by the end of 2019. This program concludes at the end of 2021 (Energy Star, 2019)

Production-Based Incentives (PBI)

PBI operate on a similar principle as feed-in-tariffs. Whereas with a feed-in-tariff system governments provide guaranteed medium to long-term price contracts for the production of renewable energy such as

solar or wind, with PBIs governments incentivize the production of renewable heat such as biomass, heat pumps, and solar thermal. One such program is the Renewable Heat Incentive (RHI) in the United Kingdom. Originally available for commercial and industrial users, the program was extended to residential users in 2014, and provides a tariff per kilowatt hour generated (International Energy Agency, 2017). The current tariff rate for ASHPs is \$0.1733/kWh (£0.1071/kWh) for the first seven years of equipment use (Ground Source Heat Pump Association, 2019).

Greenhouse Gas Offsets

The government of British Columbia began purchasing carbon offsets in 2010 as part of the Climate Change Accountability Act and Carbon Neutral Government Regulation which requires all public sector organizations to offset GHG emissions produced from buildings, vehicles, and paper use (Government of British Columbia, 2019b). The province of British Columbia purchased \$16.1 million of carbon offsets to neutralize 644,633 tonnes of CO2e (Government of British Columbia, 2019a). Offset prices ranged from \$7.23 per tonne for fuel switching at an ARC Resources low emissions facility in Dawson Creek to \$15 per tonne for fuel switching at a Kruger Products Clean Tech Biomass Gasification project in New Westminster (Government of British Columbia, 2017). The government selects offset projects based on competitive basis which includes preference for community-based projects that improve building energy efficiency using advanced clean technology (Government of British Columbia, 2019c).

2.4 Other Business Models

There is an emerging group of innovative pay-for-performance (P4P) models where companies are paid based on the actual utility bill savings resulted from energy efficiency upgrades. This is in contrast to the two business models discussed in the previous section, market intermediation and one-stop-shop, where payments are set upfront, either for the market cost of product (heat pump) and labour, or for the service agreement in the case of the heat pump rental. While P4P models were not analyzed in great detail because they involve whole home retrofits, a process which can take considerably more time and expense than a single heat pump retrofit, they can provide some additional tools for consideration. A brief description of two models focused on whole home energy efficiency, the PG&E Residential Pay for Performance Pilot Program and Energiesprong, are included to recognize additional innovation business model occurring in the field of single-family energy efficiency. The PG&E P4P model faces specific challenges in the British Columbia context because PG&E is an integrated electricity and natural gas utility in contrast to BC Hydro which supplies electricity and Fortis BC which supplies natural gas. PG&E can offer a P4P with internal fuel switching without compromising its customer base whereas fuel switching in British Columbia inherently involves competition.

PG&E Residential Pay for Performance Pilot Program

In this model the state utility, Pacific Gas & Electric, will pay \$0.80/kWh or \$1.80/therm (depending on whether energy comes from electricity or natural gas) for confirmed energy savings. While currently not part of the program, PG&E may include bonuses for specific geographic and time of day savings. Payments are made to third-party aggregators for confirmed energy savings across a portfolio of residential homes so as to account for the significant variable that can occur at the individual home level. It is anticipated

that PACE providers will be among key demand aggregators. It is up to demand aggregators to determine what kind of EE programs to operate and what incentives to provide customers. Savings are confirmed using smart meter technology and CalTrack, a "data analysis process for estimating energy savings focused on transparency, standardization, and broad stakeholder input." (Szinai, Julia; Borgeson, Merrian; Levin, 2017) The program will run for two years while monitoring will occur for three years in order to measure the robustness of EE savings. The program anticipates 4,200 program participants, whom cannot benefit from other EE offers. (Szinai, Julia; Borgeson, Merrian; Levin, 2017)

The key advantages of this model are the reward for realized energy savings that occur longer periods of time and the leeway it provides the private sector to experiment with different business models to effectively induce customers and achieve savings. The model also leverages a growing business model actor, demand aggregators, to connect small individual households with profitable energy-efficient initiatives which may not have been possible otherwise due to high overhead and administrative costs for smaller contractors. The payment model would need to be adopted for British Columbia to account for GHG reductions to align with carbon reduction targets (Integral Group, 2019a).

Energiesprong

Energiesprong is a form of managed energy services agreement (MESA) where a single ESCO offers a whole home guaranteed net-zero retrofit that is financed through the differential between pre and post retrofit energy costs. The entire retrofit process is targeted for completion within a short period of time, typically one week. Energiesprong's business model relies heavily on economies of scale, an integrated supply chain, and on off-site pre-fabrication. This has reportedly cut the cost of basic retrofits from $\leq 130,000/\text{unit}$ in 2016 to $\leq 65,000/\text{unit}$ in 2018 with the goal of lowering costs further to $\leq 40,000/\text{unit}$. As the current iteration of initiatives are focused on social housing projects with dozens or hundreds of highly similar residential units, there are certain economies of scale that have not yet been solved for single family homes.

2.4 Program & Literature Review Findings

Table 11 Market Transformation Barriers and Tools

STAKEHOLDER	BARRIER	TRANSFORMATION APPROACHES
Homeowner	Higher ASHP Installation Costs (affordability)	 Rebates \$0 down financing (PACE, OBF) Non-ownership installations (rental model) Tax Incentives
	Ongoing Costs (affordability)	 GHG emissions offsets Production-Based Incentives Improved design/installation quality and equipment selection to raise performance
	Acceptance	 Establishment of QA standards for ASHP performance, installation, and servicing. Buy-in from contractors through marketing, training, certification and targeted incentives Coordinated and targeted marketing by public sector, utilities, manufacturers, demand aggregators, and contractors Full-service contracts wherein customers pay for usage of equipment, maintenance, and replacement in case of malfunction.
	Project Management (awareness)	 One-Stop-Shop where customers engage with a single interface for accessing information incentives, quality contractors and systems, and financing.
	Principal-Agent Problem (affordability, acceptance)	 Financing that is assigned to tenants and transferable to new tenants.
Industry	Acceptance	 Development of ASHP performance standards.
	Awareness	 Buy-in creation through marketing, training, certification and targeted incentives.
	Value Proposition (availability, accessibility, affordability, acceptance,	 Integration of revenue streams, marketing, and QA programs which could include: \$0 down financing (PACE, OBF) Term based full-service rental contracts
	awareness)	 GHG emissions offsets, Production-Based Incentives, & tax incentives Focus on year-round comfort from heating and cooling Work warrantees.
	Administrative Overhead (affordability, acceptance)	 Use of market intermediaries or demand aggregators
	Long-term Market Potential (all 5 As)	 Long-term GHG Production-Based Incentives

Table 11 summarizes market transformation strategies to address barriers identified with the current Metro Vancouver cashflow and business model chart. A discussion of some of the key tools and strategies follows.

Financial costs and incentives are the main value proposition for heat pump programs and their customers. Affordability is a key barrier to, and metric for evaluating, heat pump adoption. Most programs operate in markets where heat pump adoption would result in utility bill savings because of differences in energy prices and heat technology efficiencies. This is most clear in the Maritimes where many homes rely on heating oil. Programs most often respond to affordability challenges by providing rebates and innovative financing. Saint John Energy's rental program circumvents the need for any upfront cost and instead charges a competitive monthly fee for an all-inclusive service.

Innovative strategies such as Production-Based Incentives and Greenhouse Gas Offsets provide additional *long-term* incentives that can help mitigate potential energy price differentials between natural gas and electricity. These tools also provide assurance to residents and industry that market transformation efforts are stable and long-term.

A seamless customer interface enables customers to follow through with a HP retrofit that matches their needs and objectives. In the SJE model customers had one primary point of contact for any part of the process including information on products and services, installation, maintenance, servicing, and replacement, making the process convenient and simple. The TVA's eScore program web portal provides a single point of reference for customers to move through the retrofit process even when installation is provided by an outside contractor.

Effective programs work to develop close relationships with suppliers and contractors. SJE developed close relationships with its sole supplier and contractor through a RFP process. Working with only one supplier and contractor allows SJE to better ensure that heat pumps meet in field needs and that installation and servicing work is performed at high standards. The NEEA has spent years cultivating greater supplier and contractor buy-in through coordinated training, certification, and marketing programs which led to more products coming to market, higher quality installations, and more heat pump sales. The TVA's contractor incentives and work guarantee act to ensure high quality service partners and buy-in.

Convenient and competitive financial tools help make heat pump investments more affordable and effortless. Efficiency Nova Scotia and Efficiency Maine both utilize PACE and on-bill financing so that customers do not have to immediately have thousands of dollars available to purchase a heat pump. Pre-approval via phone, such as by available by the TVA, or mobile app, streamlines the process.

Demand Aggregators

Demand Aggregators play a pivotal role in scaling demand for energy efficiency services so that a sustainable business model can be created that otherwise might not exist because of the small economic value and profitability of individual single-family households. Aggregators aggregate customers and energy efficiency services such as PACE financing and retrofits. Examples include Renovate America which

provides PACE financing and connects customers with qualified contractors and Franklin Energy, a provider of energy efficiency and grid optimization programs. Demand Aggregation firms are forecast to play a growing role in energy efficiency because of the advanced data analytics and demand side management services they provide. (Tweed, 2015)

5.0 Business Model Evaluation for the Vancouver Context

Variable Energy Efficiency Programs

A heat pump rental model could deliver heat pump retrofits without relying on changing government energy efficiency initiatives. Previous market transformation programs like the provincial LiveSmart BC program and ecoEnergy and Home Renovation Tax Credit programs relied on government funding for rebates and marketing but these programs had limited success. The LiveSmart program ran for six years from 2008 to 2014 and cost \$35 million. These two programs together reached just over 6% of the housing stock over seven years. LiveSmart experienced an annualized market penetration rate of 3% at its highest point. In contrast Saint John Energy is reaching an average of 3.4% annual market penetration at no cost to government or taxpayers.

Alternatively, long-term incentivization strategies that provide guaranteed tariffs for renewable heat generation such as the UK Renewable Heat Initiative can provide confidence to both industry and residents that an investment in ASHPs will have sustainable environmental, comfort, and financial benefits. The government of British Columbia GHG offset program could be enhanced to incentivize more renewable heating and cooling through ASHPs by providing a \$/kWh equivalent of energy incentive to those that have retrofitted their homes.

Rental History

Saint John, New Brunswick, like much of Eastern Canada has a long history of rental markets for appliances similar to heat pumps such as hot water heaters whereas Metro Vancouver does not. A carefully crafted approach to developing a new rental market would be needed that learns from the mistakes of other rental markets such as Ontario experienced in 2010. Ensuring consumer protection and fair business practices can help ensure that a rental model experiences sustainable success.

Contractor Community

Saint John Energy's sole contractor relationship may not be possible in the much large Metro Vancouver market nor would it likely be supported by the local business community. There was local business community opposition from those contractors that were not selected by SJE's RFP process (Coughlan, 2019). In another example, Emera Maine, a private utility in Maine, attempted to begin leasing ASHPs in 2015 but faced opposition from the business community which cited unfair competition. The state regulator rejected the Emera's request on grounds that it fell outside the core utility service (Vermont Energy Investment Corporation & Natural Resources Defence Council, 2018). An adapted multi-contractor model is more likely to succeed in Metro Vancouver.

Supplier Community

A similar sole supplier relationship may be beneficial if it results in bulk purchase cost reductions and is able to spur greater interest from the manufacturer community. Manufacturers have focused less on

developing the Metro Vancouver market because they perceive local interest in heat pumps to be low (Hamer, 2019).

The larger Metro Vancouver market would likely require several different types of heat pumps to fit the needs of a diverse building stock and the local business community would likely object to a sole contract arrangement. Emera Maine, a private utility in Maine, attempted to begin leasing ASHPs in 2015 but faced opposition from the business community which cited unfair competition. The state regulator rejected the Emera's request grounds that it fell outside the core utility service.

Regulatory Restrictions

Utilities in British Columbia face regulatory limitations on what business operations they have beyond energy deliver, as per the Retail Meters Downstream of the Utility Meter Guidelines. This may pose challenges to a utility contemplating whether to operate a heat pump rental program similar to Saint John Energy's program.

On-Bill Financing

OBF is an effective tool already being used by the EcoSave program in Nelson, British Columbia. Half of the participants in the initial pilot program used OBF resulting in an average loan of \$8,100 at a 3.5% fixed interest rate on a ten-year term with a \$100 processing fee (Duffy & Beresford, 2016).

OBF financing could prove particularly useful for rental properties as it helps to overcome the Principal-Agent problem where landlords are resistant to retrofit because tenants pay utility bills. 36.3% of Metro Vancouver households rent their dwelling (Statistics Canada, 2016b), however, this figure varies greatly as the City of Vancouver features a renter rate of 53.1% (Statistics Canada, 2016a). It is thus important to include tools that incentivize the uptake of heat pump retrofits where this conflicting cost benefit relationship exists. Manitoba Hydro's PAYS program where on-utility bill financing facilitates energy efficiency loan repayment by the tenant and is transferable to future tenants is one such tool that can be used to overcome this potential conflict.

PACE Financing

Several Nova Scotia municipalities have operated PACE programs beginning in 2013. The most active of these programs is the City of Halifax's program called Solar City, which was introduced in 2013 as pilot project and then as a full program in 2016. The program provides PACE financing for solar power related improvements such as solar electric, solar hot air, and solar hot water. Participation in the program requires good standing in terms of property taxes, local improvement charges, and other municipal charges. Financing is provided at a rate of 4.75% over 10 years with no penalty for early repayment. 176 homeowners have participated in the program since May 2016 with a total loan value of \$3.6 million, resulting in a reduction of 895,000 tonnes of CO₂. (Halifax, 2018)

BC municipalities have had a difficult time attempting to implement PACE programs largely due to the lack of explicit authority to do so in legislation governing municipalities. The City of Vancouver attempted to implement PACE style financing in 2010 as part the Home Energy Loan Program but eventually altered its structure to a more traditional loan due to the perceived risk that a legal challenge might surface in regard to its legislative authority. The program was not successful and ended a year later.

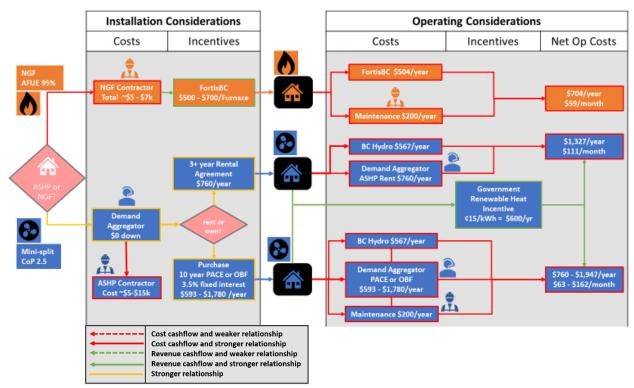
The District of Saanich is in the process of implementing PACE financing as part of its proposed Home Energy Retrofit Municipal Financing Pilot. The pilot would provide up to \$12,000 on a ten-year term and 0% financing to up to 50 homes to accelerate the switch from heating oil to ASHPs. In a report to District Council, the Directors of Planning and Finance specifically referenced the lack of explicit support from the Province for authorizing municipalities from using local improvement charges for improvements on private rather than public property as a historical barrier to municipalities attempting to utilize PACE type financing. District of Saanich staff indicated that the pilot will require the creation of individual financing bylaws for each property in order to overcome any potential uncertainty with municipal financing powers from the Province. The pilot program is expected to receive Council approval in the early fall 2019 and is contingent on receiving \$430,000 grant funding in addition to \$220,000 to be provided by Council. (Hvozdanski & Tinney, 2019)

Demand Aggregators

While demand aggregator firms have begun to provide energy efficiency services in Ontario, there have yet to be any firms of significant size to enter the British Columbia market. Currently, BC Hydro and other regulated utilities have provided their own demand side management and energy efficiency programs. Thoughtful consideration of appropriate objectives, resources, incentives, and risks to allocate to these types of firms is needed.

5.1 A New Heat Pump Business Model for Metro Vancouver

Synthesizing these transformation tools together could result in a new effective business model to dramatically increase uptake of ASHPs among single family homes by eliminating upfront retrofit costs and focusing on continued use affordability. This is possible through the use of demand aggregators, innovative financial tools like rental agreements, PACE financing, and on-bill financing, and targeted ASHP usage incentives like renewable heat PBIs or GHG offsets. While ongoing costs would be similar or higher than NGFs in this model, this incorporates no upfront installation cost. A household could forgo spending thousands of dollars on a new NGF and instead have a new ASHP system installed at no cost and then pay a small incremental amount extra per month over what they would have spent on a NGF system.



Potential Metro Vancouver Home Heating Business Model & Cashflows

Figure 11 Potential Metro Vancouver Home Heating Business Model and Cashflows

This new ongoing affordability focused business model features several key characteristics:

Table 12 Potential Business Model Tools

TOOL	CHARACTERISTICS	
Demand	• Focus marketing and sales of ASHPs to market of single-family homes.	
Aggregators	A single point of contact customer experience.	
	• Expertise in providing, or seamlessly connecting customers with, full-service rental	
	agreements, purchase financing, incentives, and quality contractors.	
ASHP	• Strong business relationships with Demand Aggregators.	
Contractors	• Well trained and certified in designing, installing, and servicing ASHPs.	
Rental	• \$0 down with affordable monthly rental rate (\$63/month in above model)	
Agreements	 Includes use of ASHP, installation, maintenance, and replacement. 	
	Reasonable termination fees strong and consumer protection.	
PACE / LIC /	• Competitive and easily obtained \$0 financing from PACE/LIC or OBF. (The model	
OBF	above uses Nelson, BC's EcoSave - 3.5% fixed interest rate on a ten-year period)	
	Transferable to tenants or new purchasers.	
RHI or	Focus incentives on continued renewable heating and cooling production	
GHG Offsets	Model above uses:	
	ASHP - 2.5 CoP; 4,000 kWh/year; and ¢14.17/kWh	
	NGF - 95% AFUE; 37.9 GJ/year; basic charge - \$149/year; and variable - \$9.35/GJ	
	RHI of ¢15/kWh or \$600/year	

6.0 Conclusion and Recommendations

Metro Vancouver's greenhouse gas reduction targets require decarbonizing household heating and cooling which currently rely heavily on NGF heating. Electric air source heat pumps are an effective tool for decarbonizing home heating and increasing energy efficiency on their own because British Columbia's electricity is largely sourced from hydroelectric dams. However, the low price of natural gas acts as a strong financial disincentive for retrofits. The current Metro Vancouver heat pump business model places a heavy burden on household's to research rebates, identify an appropriate heat pump system, seek out installers, ensure quality of installation, and handle financing on their own. In addition the HVAC industry is more likely to promote NGF systems and dissuade residents from installing ASHP systems.

This paper reviewed several heat pump market transformation initiatives and strategies across North America and the UK that could lead to business model innovation and overcome barriers to transforming Metro Vancouver's ASHP market. A one-stop-shop heat pump rental model has been very successful in Saint John, New Brunswick without any government subsidies. The rental model uses a low rental fee, single point of contact, and an integrated supply chain to make renting easy, worry-free, and affordable rather than incentivize heat pump purchase and attempt to reduce information asymmetry between consumers, installers, and manufacturers. Other strategies should also be pursued to incentivize short and long-term ASHP adoption such as PACE and on-bill financing, production-based incentives, and GHG offsets.

Recommendations are provided to pursue a heat pump rental model pilot project and enhance the current market intermediary business model.

- Partner with potential third-party model leaders (ESCOs and regulated and non-regulated utilities) to further research the potential of demand aggregators and a heat pump rental model and conduct in-depth feasibility analysis.
- Identify legislative restrictions which may limit participation by regulated utilities to operate heat pump rental programs or other roles in a new business model which involve household heating equipment.
- 3. Engage with industry partners such as the High-Performance Stakeholder Council, the Vancouver Economic Commission, ZEBx and ASHP manufacturers to increase the availability, accessibility, training, and marketing of high performance ASHPs with a focus on local production and servicing by small and medium sized enterprises.
- 4. Advocate for customer centred on-bill financing with regulated and non-regulated utilities as an effective means of encouraging retrofit uptake.
- 5. Engage with provincial partners for long-term incentive strategies such as GHG offset purchases and production-based incentives.

6.1 Areas of further Research

There are several areas of incomplete knowledge where additional research would be beneficial

- Key inputs for determining the viability of a rental program are the heat pump lifecycle costs. Lifecycle costs depend on a number of variables such as the type of heat pump chosen, home configuration, its price, installation costs, in field performance, regular maintenance costs, and refurbishment, if needed.
- 2. Since it is generally not the norm to rent home heating and cooling appliances in the Metro Vancouver or Western Canadian markets, any rental program would benefit from research into best practices to develop this concept with households.
- 3. Detailed economic and feasibility analysis of a production-based incentive scheme.
- 4. Determine what role local governments, not-for-profit organizations, or the private sector can play in aggregating customer demand to accelerate the scaling of innovative ASHP business models.

7.0 Glossary of Terms

Air source heat pump (ASHP): A device that absorbs natural warmth from the air outside and distributes it throughout the building. It provides heating in the winter and cooling and dehumidifying in the summer. It is the most common type of heat pump.

Annual Fuel Utilization Efficiency (AFUE): a measure of the percentage of fuel that is converted intoheating energy and therefore maximum performance is 100%.

Coefficient of Performance (COP): The COP is the energy output of the heat pump divided by the amount of electricity needed to run the unit. The higher the COP, the more efficient the heat pump.

CO₂**e**: Carbon dioxide equivalent: CO2 is the most prevalent greenhouse gas after water vapour and has therefore become the proxy by which we measure greenhouse gas emissions. However, carbon dioxide is only one of many greenhouse gases that are emitted. Other greenhouse gases are methane, nitrous oxide and ozone – all of which occur naturally in our atmosphere. To take into account the emission of other greenhouse gases when calculating the level of greenhouse gas emissions, scientists have devised an equivalent measure – CO2e – allowing other greenhouse gas emissions to be expressed in terms of CO2 based on their relative global warming potential (GWP).

Cooling Degree Days (CDD): A measurement designed to quantify the demand for energy needed to cool buildings. It is the number of degrees that a day's average temperature is above 18C.

Ductless mini-split heat pumps (mini splits): Devices that are wall-mounted, free-air delivery units that can be installed in individual rooms of a house. They make good retrofit add-ons to buildings with "non-ducted" heating systems, such as hydronic (hot water heat), radiant panels, and space heaters (wood, kerosene, propane).

Energy services company (ESCO): A commercial or non-profit business providing a broad range of energy solutions including design and implementation of energy savings projects, retrofitting, energy conservation, energy supply, and risk management.

Greenhouse Gases (GHG): a gas that contributes to the greenhouse effect by absorbing infrared radiation

Heat pump (HP): A device that transfers heat energy from a heat source (air, ground, water) to a destination called a "heat sink" (a building). Heat pumps are designed to move thermal energy in the opposite direction of spontaneous heat transfer by absorbing heat from a cold space and releasing it to a warmer one. They can draw heat from air external to a building ('air source') or from geothermal energy ('ground source').

Natural Gas Furnace (NGF): a household heating system based on natural gas combustion to create heat and subsequently distribute the heat through a series of ducts.

Renewable Natural Gas (RNG): methane produced from organic waste.

8.0 Works Cited

- American Council for an Energy-Efficient Economy. (2019). Market Transformation. Retrieved July 23, 2019, from https://aceee.org/portal/market-transformation
- Amy, C. (2017). Efficiency Evaluation of Hypothetical Whole Home Energy Efficiency Programs.
- BC Hydro. (2012). Evaluation of the LiveSmart BC Efficiency Incentive Program, F2009-2011.
- BC Hydro. (2017). BC Hydro Residential End Use Survey. BC Hydro.
- BC Hydro. (2018). *Cold Comfort: The rising use (and cost) of air conditioning in B.C.* Retrieved from https://www.weatherstats.ca/
- BC Hydro. (2019). Residential Rates. Retrieved May 11, 2019, from https://app.bchydro.com/accountsbilling/rates-energy-use/electricity-rates/residential-rates.html
- Blunk, S. S. (2019). Personal Communication on June 25, 2019. Sacramento.
- British Columbia Ministry of Environment. (2016). *Indicators of Climate Change for British Columbia* 2016 update (Vol. 4). https://doi.org/ISBN 0-7726-4732-1
- Brown, D. (2018). Business models for residential retrofit in the United Kingdom; a critical assessment of 5 key archetypes. Energy Efficiency (Vol. 2). Energy Efficiency. https://doi.org/10.1007/s12053-018-9629-5
- Canadian Gas Association. (2014). *Renewable Natural Gas Technology Roadmap for Canada*. Retrieved from http://www.cga.ca/natural-gas-markets/renewable-natural-gas/
- Community Energy Association. (2017). Canadian Biomass Heating Market Evaluation.
- Coughlan, J. (2019). Personal communication with Jennifer Coughlan, Manager of Consumer Products and Business Development, Saint John Energy on July 10, 2019.
- Duffy, R., & Beresford, C. (2016). *This green house II: building momentum on green jobs and climate action*. Vancouver. Retrieved from http://www.civicgovernance.ca/green-house-ii-2/
- Econoler. (2019). 2018 DSM EVALUATION REPORTS Final Report: Efficiency Nova Scotia.
- Efficiency Maine Trust. (2017). Triennial Plan for FY 2017-2019.
- Enbridge Gas New Brunswick. (2019). Gas Supply Price Update. Retrieved August 2, 2019, from https://naturalgasnb.com/en/for-home/accounts-billing/gas-price-update/
- Energie NB Power. (2019). Residential Rates. Retrieved August 2, 2019, from https://www.nbpower.com/en/products-services/residential/rates
- Energy, S. J. (2019). Saint John Energy Mini Split Ductless Heat Pump Rental Program. Retrieved July 16, 2019, from https://www.sjenergy.com/pages/heat-pump-rentals
- Energy Star. (2019). 2017 Renewable Energy Tax Credits. Retrieved August 19, 2019, from https://www.energystar.gov/about/federal_tax_credits/2017_renewable_energy_tax_credits

FortisBC. (2017). FortisBC 2017 Long Term Gas Resource Plan.

- FortisBC. (2019). Residential natural gas rates. Retrieved July 8, 2019, from https://www.fortisbc.com/accounts-billing/billing-rates/natural-gas-rates/residential-rates
- Frappé-Sénéclauze, T.-P., Heerema, D., Tam Wu, K., & Wu, K. T. (2017). *Deep emissions reduction in the existing building stock: Key elements of a retrofit strategy for B.C.* Retrieved from http://www.pembina.org/pub/building-retrofits
- Gas Technology Institute. (2009). *Guidance Document for the Introduction of Dairy Waste Biomethane. Task 3 Fianl Report*. Retrieved from https://www.gti.energy/wpcontent/uploads/2018/09/Pipeline_Quality_Biomethane_FINAL_TASK_3_REPORT.pdf
- Geissdoerfer, M., Savaget, P., & Evans, S. (2017). The Cambridge Business Model Innovation Process. *Procedia Manufacturing*, 8(October 2016), 262–269. https://doi.org/10.1016/j.promfg.2017.02.033
- Government of British Columbia. (2017). 2017 Carbon Neutral Year Summary. Electronic Publishing. Retrieved from https://www2.gov.bc.ca/assets/gov/environment/climate-change/cng/yir/cngsummary-2017.pdf
- Government of British Columbia. (2018). Climate Action in B.C. 2018 progress to targets.
- Government of British Columbia. (2019a). Carbon Neutral Action Reports. Retrieved August 19, 2019, from https://www2.gov.bc.ca/gov/content/environment/climate-change/public-sector/cnar
- Government of British Columbia. (2019b). Carbon Neutral Government Program Requirements. Retrieved August 19, 2019, from https://www2.gov.bc.ca/gov/content/environment/climatechange/public-sector/carbon-neutral
- Government of British Columbia. (2019c). *Desirable Project Types Defined*. Retrieved from https://www2.gov.bc.ca/assets/gov/environment/climate-change/offsets/rfou/rfou_attachmenta_desirable-offset-project-criteria_20190116.pdf
- Governor of Maine's Energy Office. (2019). Current Heating Fuel Prices. Retrieved August 2, 2019, from https://www.maine.gov/energy/fuel_prices/
- Ground Source Heat Pump Association. (2019). Renewable Heat Incentive Domestic RHI paid over 7 years. Retrieved August 19, 2019, from https://www.gshp.org.uk/RHI_Domestic.html
- Halifax, T. C. of. E. and S. S. C. (2018). Halifax Solar City Program Update & Extension.
- Hallbar Consulting, & Research Institute of Sweden. (2017). *Resource Supply Potential for Renewable Natural Gas in B . C .* Retrieved from https://www2.gov.bc.ca/assets/gov/farming-natural-resources-and-industry/electricity-alternative-energy/transportation/renewable-low-carbon-fuels/resource_supply_potential_for_renewable_natural_gas_in_bc_public_version.pdf
- Hamer, G. (2019). Personal Communication on July 24, 2019.
- Heerema, D. (2018). Electric heat pumps are key to low-carbon homes and buildings. Retrieved May 27, 2019, from https://www.pembina.org/op-ed/electrification-path

- Hvozdanski, S., & Tinney, V. (2019). *Report to Mayor and Council: Home Energy Retrofit Municipal Financing Pilot*. The District of Saanich.
- Integral Group. (2019a). Building Energy Retrofit Bundling Programs : Report & Recommendations for the City of Vancouver. Vancouver.
- Integral Group. (2019b). Heat Pump Applications in Residential Buildings. Richmond, British Columbia.
- International Energy Agency. (2017). Renewable Energy Policies in a Time of Transition. *International Energy Agency*.
- Khanal, M. (2019). A PACE Program in Alberta: An Analysis of the Issues. The School of Public Policy SPP Research Papers (Vol. 12).
- Lis, D. (2019). Summary of ASHP Program Results. Northwest Energy Efficiency Partnerships.
- Metro Vancouver. (2015). 2015 Lower Fraser Valley Air Emissions Inventory Forecast and Backcast. Metro Vancouver: Metro Vancouver.
- Milani Plumbing Heating and Air Conditioning. (2019). Personal Communication on July 3, 2019.
- Ministry of Energy Mines and Petroleum Resources. (2008). *Energy Efficient Buildings Strategy*. Retrieved from http://www2.gov.bc.ca/assets/gov/farming-natural-resources-andindustry/electricity-alternative-energy/energy_efficient_buildings_strategy.pdf
- Ministry of Energy Mines and Petroleum Resources. (2017). Provincial Greenhouse Gas Emissions Inventory 2016. Retrieved June 6, 2019, from https://www2.gov.bc.ca/assets/gov/environment/climate-change/data/provincialinventory/2016/2016_provincial_inventory.xlsx

Natural Resources Canada. (2012). Heating with gas. Energy Publications.

Natural Resources Canada. (2019). Average Retail Prices for Furnace Oil in 2019. Retrieved August 2, 2019, from http://www2.nrcan.gc.ca/eneene/sources/pripri/prices_bycity_e.cfm?productID=7&locationID=66 &locationID=39&locationID=33&frequency=M&priceYear=2019&Redisplay=

- Northwest Energy Efficiency Alliance. (2018). Northwest Ductless Heat Pump Initiative: Market Progress Evaluation Report #6.
- Rapley, F., Authority, V., Moore, E., Authority, V., & Ewing, M. (2016). *REAL LIFE EXPERIENCE : Moving Energy Efficiency Loans Off-Bill*.
- Sacramento Municipal Utility District. (2019). Residential rates. Retrieved July 14, 2019, from https://www.smud.org/en/Rate-Information/Residential-rates
- Seref Efe, Inam ur Raheem, T. W. & C. W. (2015). *Cheaper Power Bills, More Jobs, Less CO2 : How On-Bill Financing Done Right can be a Quick Win for British Columbia*. Retrieved from https://pics.uvic.ca/sites/default/files/uploads/publications/On-Bill Financing FINAL.pdf
- Statistics Canada. (2016a). Census Profile, 2016 Census: City of Vancouver: Household & Dwelling Characteristics. Retrieved August 2, 2019, from https://www12.statcan.gc.ca/census-

recensement/2016/dp-

pd/prof/details/page.cfm?Lang=E&Geo1=CSD&Code1=5915022&Geo2=PR&Code2=01&SearchText =vancouver&SearchType=Begins&SearchPR=01&B1=All&TABID=1&type=1

- Statistics Canada. (2016b). Census Profile, 2016 Census: Greater Vancouver Regional District: Household & Dwelling Characteristics. Retrieved July 3, 2019, from https://www12.statcan.gc.ca/censusrecensement/2016/dppd/prof/details/page.cfm?Lang=E&Geo1=CD&Code1=5915&Geo2=PR&Code2=59&SearchText=gre ater+vancouver&SearchType=Begins&SearchPR=01&B1=Families, households and marital status&TABID=1&type=0
- Statistics Canada. (2016c). Nova Scotia Single Family Attached & Detached Housing. Retrieved August 2, 2019, from https://www12.statcan.gc.ca/census-recensement/2016/dp-pd/prof/details/Page.cfm?Lang=E&Geo1=PR&Code1=12&Geo2=PR&Code2=01&SearchText=Nova Scotia&SearchType=Begins&SearchPR=01&B1=All&GeoLevel=PR&GeoCode=12&type=0
- Statistics Canada. (2016d). Saint John Single Family Attached & Detached Housing. Retrieved August 2, 2019, from https://www12.statcan.gc.ca/census-recensement/2016/dp-pd/prof/details/page.cfm?Lang=E&Geo1=CMACA&Code1=310&Geo2=PR&Code2=01&SearchText= saint john&SearchType=Begins&SearchPR=01&B1=All&TABID=1&type=0
- Statistics Canada. (2018). Household spending, Canada, regions and provinces. Retrieved August 2, 2019, from https://www150.statcan.gc.ca/t1/tbl1/en/tv.action?pid=1110022201%0A
- Sundberg, P. (2019). Personal Communication on June 25, 2019.
- Szinai, Julia; Borgeson, Merrian; Levin, E. (2017). *Putting Your Money Where Your Meter is: A Study of Pay-For-Performance Energy Efficiency Programs in the United States*. https://doi.org/10.1016/j.apcata.2009.06.029
- The Canadian Press. (2019, February 14). BC Hydro rates expected to increase 8 % over 5 years. *CBC Online News*, pp. 4–6. Retrieved from https://www.cbc.ca/news/canada/british-columbia/energyminister-donations-bc-liberals-power-producers-1.5019705
- The Government of Canada. (2018). *Paving the Road to 2030 and Beyond: Market transformation road map for energy efficient equipment in the building sector.*
- Tweed, K. (2015). PG&E's Pay-for-Performance Pilot Is a Big Deal for Energy Efficiencyo Title. Retrieved August 21, 2019, from https://www.greentechmedia.com/articles/read/pge-moves-to-pay-for-performance-for-home-efficiency#gs.xrbv2j
- United States Census Bureau. (2017a). Maine Single Family Attached & Detached Housing. Retrieved August 2, 2019, from https://factfinder.census.gov/faces/tableservices/jsf/pages/productview.xhtml?src=bkmk
- United States Census Bureau. (2017b). Sacramento Counto Single Family Attached and Detached Housing. Retrieved August 2, 2019, from https://factfinder.census.gov/faces/tableservices/jsf/pages/productview.xhtml?src=bkmk
- United States Census Bureau. (2017c). Tennessee Single Family Attached & Detached Housing. Retrieved August 2, 2019, from

https://factfinder.census.gov/faces/tableservices/jsf/pages/productview.xhtml?src=bkmk

- US Energy Information Administration. (2019a). Average Price of Electricity to Ultimate Customers by End-Use Sector. Retrieved August 2, 2019, from https://www.eia.gov/electricity/monthly/epm_table_grapher.php?t=epmt_5_6_a
- US Energy Information Administration. (2019b). Natural Gas Prices. Retrieved August 2, 2019, from https://www.eia.gov/dnav/ng/ng_pri_sum_a_EPG0_PRS_DMcf_a.htm
- Veltkamp, J. (2019). Green Buildings Market Forecast. Environment: Science and Policy for Sustainable Development (Vol. 49). https://doi.org/10.3200/envt.49.1.3-7
- Vermont Energy Investment Corporation, & Natural Resources Defence Council. (2018). Driving the Market for Heat Pumps in the Northeast. Retrieved from https://www.veic.org/documents/default-source/resources/reports/veic-heat-pumps-in-thenortheast.pdf
- Wagner, B. (2019). Personal Communication on June 21, 2019.
- York, D., Bastian, H., Relf, G., & Amann, J. (2017). Transforming Energy Efficiency Markets: Lessons Learned and Next Steps. ACEEE Report U1715, (December). Retrieved from http://aceee.org/sites/default/files/publications/researchreports/u1715.pdf